

(A Component Unit of the State of Alabama)

Basic Financial Statements

September 30, 2009 and 2008

Table of Contents

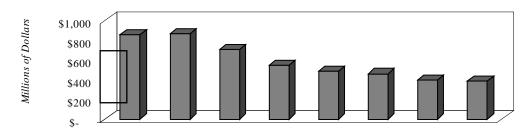
	Page
Management's Discussion and Analysis (Unaudited)	1
Independent Auditors' Report on Basic Financial Statements and Schedule of Expenditures of Federal Awards	12
Basic Financial Statements:	
Statements of Net Assets - University of South Alabama, September 30, 2009 and 2008	14
Consolidated Statements of Financial Position – University of South Alabama Foundation, June 30, 2009 and 2008	15
Statements of Financial Position – University of South Alabama Health Services Foundation, September 30, 2009 and 2008	16
Statements of Net Assets – USA Research and Technology Corporation, September 30, 2009 and 2008	17
Statements of Revenues, Expenses, and Changes in Net Assets – University of South Alabama, years ended September 30, 2009 and 2008	18
Consolidated Statement of Activities and Changes in Net Assets – University of South Alabama Foundation, year ended June 30, 2009	19
Consolidated Statement of Activities and Changes in Net Assets – University of South Alabama Foundation, year ended June 30, 2008	20
Statements of Operations and Changes in Unrestricted Net Assets (Deficit) – University of South Alabama Health Services Foundation, years ended September 30, 2009 and 2008	21
Statements of Revenues, Expenses and Changes in Net Assets – USA Research and 6(t)-j 0.53(t)-a2 Tw -41.391 26	

(A Component Unit of the State of Alabama)

Management's Discussion and Analysis (Unaudited)
September 30, 2009 and 2008

Total assets of the University as of September 30 are as follows:

Total University Assets



Net assets represent the residual interest in the University's assets after liabilities are deducted. Net assets are classified into one of four categories:

Net assets invested in capital assets, net of related debt, represent the University's capital assets less accumulated depreciation and outstanding principal balances of the debt attributable to the acquisition, construction, or improvement of those assets.

Restricted nonexpendable net assets consist primarily of the University's permanent endowment funds. While earnings from these funds may be expended, the corpus may not be expended for any reason and must remain intact with the University in perpetuity.

Restricted expendable net assets are subject to externally imposed restrictions governing their use. The funds are restricted primarily for debt service, capital projects, student loans, and scholarship purposes.

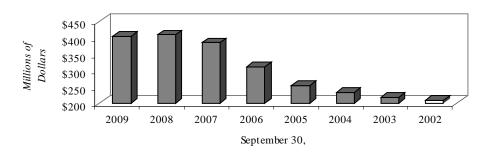
Unrestricted net assets represent those net assets not subject to externally imposed stipulations. Even though these funds are not legally restricted, the majority of the University's unrestricted net assets have been internally designated for various projects, all supporting the missions of the University. These unrestricted net assets include funds for various academic and research programs, auxiliary operations (including the bookstore, student housing and dining services), student programs, capital projects and general operations.

(A Component Unit of the State of Alabama)

Management's Discussion and Analysis (Unaudited) September 30, 2009 and 2008

Net assets of the University as of September 30 are as follows:

Net University Assets



All categories of restricted net assets increased by approximately 21% between September 30, 2008 and 2009 primarily due to the improvement in financial market conditions and due to the addition of restricted gifts to the University. Unrestricted net assets decreased from \$174,105,000 to \$161,883,000 between September 30, 2008 and 2009 reflecting the results of University financial operations during fiscal year 2009.

Statement of Revenues, Expenses, and Changes in Net Assets

Changes in total University net assets as reported in the statement of net assets are based on the activity presented in the statement of revenues, expenses, and changes in net assets. The purpose of this statement is to present the change in net assets resulting from revenues earned by the University, both operating and nonoperating, and the

3% T uition & fees

(A Component Unit of the State of Alabama)

Management's Discussion and Analysis (Unaudited)
September 30, 2009 and 2008

Capital Assets and Debt Administration

Total capital asset additions for the University were approximately \$84,904,000 in 2009. During 2009, the Mitchell Cancer Institute, the Nursing and Allied Health Building, and a major addition to the University's central utility plant system were placed into service and the Football Field House was substantially completed. Significant construction projects that remain in progress at September 30, 2009 include the Student Recreation Center, Bell Tower, and the Engineering and Science Building. Significant projects in fiscal 2007 and 2008 included Building II in the USA Technology and Research Park, JagTran (the campus shuttle system), Meisler Hall, and various ongoing projects. At September 30, 2009, the University has outstanding commitments of approximately \$56,218,000 for various capital projects.

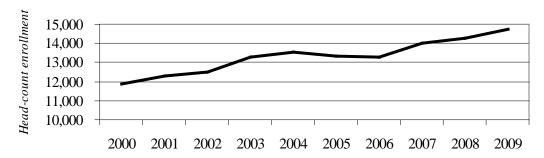
In a prior year, the State of Alabama made allocations from state bond issues to the University in the amount of \$21,332,000. During 2009, \$10,171,000 was recognized by the University and is reportn,1w [(, t)-5(h)11(e)-2(U)

(A Component Unit of the State of Alabama)

Management's Discussion and Analysis (Unaudited)

September 30, 2009 and 2008

Enrollment - Ten Year Summary



In that same time period, in-statel and tion per credit hour has increased by aed by a

(A Component Unit of the State of Alabama)

Management's Discussion and Analysis (Unaudited) September 30, 2009 and 2008

The ten year history of State Appropriations for the University is as follows:

State Appropriations - Ten Year History					
	I - I				

Independent Auditors' Report on Basic Financial Statements and Schedule of Expenditures of Federal Awards

The Board of Trustees University of South Alabama:

We have audited the accompanying basic financial statements of the University of South Alabama, a component unit of the State of Alabama, (the University) and its aggregate discretely presented component units as of and for the years ended September 30, 2009 and 2008, as listed in the table of contents. These financial statements are the responsibility of the University's management. Our responsibility is to express opinions on these financial statements based on our audits. We did not audit the 2009 and 2008 consolidated financial statements of the University of South Alabama Foundation, which represents 80%, 101% and (50)%, respectively, of the 2009 assets, net assets, and revenues, gains and other support of the discretely presented component units and 82%, 100% and (14)%, respectively, of the 2008 assets, net assets, and revenues, gains and other support of the aggregate discretely presented component units. Those financial statements were audited by other auditors whose report thereon has been furnished to us, and our opinion, insofar as it relates to the amounts included for the University of South Alabama Foundation, is based on the report of the other auditors.



In our opinion, based on our audits and the report of other auditors, the financial statements referred to above present fairly, in all material respects, the respective financial position of the University and of its aggregate discretely presented component units as of September 30, 2009 and 2008, and the respective changes in financial position and cash flows, where applicable, thereof for the years then ended in conformity with U. S. generally accepted accounting principles.

In accordance with *Government Auditing Standards*, we have also issued our report dated November 13, 2009, on our consideration of the University's internal control over financial reporting and on our tests of its compliance with certain provisions of laws, regulations, contracts and grant agreements and other matters. The purpose of that report is to describe the scope of our testing of internal control over financial reporting and compliance and the results of that testing, and not to provide an opinion on the internal control over financial reporting or on compliance. That report is an integral part of an audit performed in accordance with *Government Auditing Standards* and should be considered in assessing the results of our audit.

The management's discussion and analysis on pages 1 through 11 is not a required part of the basic financial statements but is supplementary information required by U. S. generally accepted accounting principles. We have applied certain limited procedures, which consisted principally of inquiries of

UNIVERSITY OF SON9F SON9F SON9F SON9F SON9F889ABAM

UNIVERSITY OF SOUTH ALABAMA FOUNDATION

(Discretely Presented Component Unit)

Consolidated Statements of Financial Position

June 30, 2009 and 2008

(In thousands)

Assets		
		 -

UNIVERSITY OF SOUTH ALABAMA HEALTH SERVICES FOUNDATION

(Discretely Presented Component Unit)

Statements of Financial Position

September 30, 2009 and 2008

(In thousands)

Assets	 2009	2008
Current assets: Cash and cash equivalents Patient accounts receivable (net of allowance for uncollectible	\$ 1,397	846
accounts of approximately \$4,827 and \$5,281) Other current assets	 10,395 1,039	10,747 1,269
Total current assets	12,831	12,862
Interest in assets of University of South Alabama Professional Liability Trust Fund Property and equipment, net	 20,685 2,475	20,928 2,604
Total assets	\$ 35,991	36,394
Liabilities and Net Assets (Deficit)		
Current liabilities: Accounts payable Current portion of notes payable		

UNIVERSITY OF SOUTH ALABAMA FOUNDATION (Discretely Presented Component Unit)

Consolidated Statement of Activities and Changes in Net Assets

Year ended June 30, 2009

(In thousands)

	_	Unrestricted	 	
Revenues, gains, and other support:				
Net realized and unrealized				
losses on investments	\$	(24,589)		
Rents, royalties and timber sales		5,852		
Interest and dividends		816		
Gifts		5		
Required match of donor contributions		(13)		
Interfund interest		(118)		
Transfers		125		
Reclassification of net assets				
based on change in law		(1,931)		
Net assets released from program				
restrictions	_	1,327		
Total revenues, gains, and				
other support		(18,526)		
**	_	(- , /	 	
Expenditures:				
Program services:		2.200		
Faculty support		2,299		
Scholarships		1,065		
Other	_	1,506	 	
Total program service				
expenditures		4,870		
•	_		 	
Management and general		1,536		
Other investment expens				
	_		 	
	_			
	_			
	_		 	

UNIVERSITY OF SOUTH ALABAMA FOUNDATION (Discretely Presented Component Unit)

Consolidated Statement of Activities and Changes in Net Assets

Year ended June 30, 2008

(In thousands)

_	Unrestricted				
Revenues, gains, and other support: Net realized and unrealized gains (losses) on investments Rents, royalties and timber sales Interest and dividends Gifts Other income Required match of donor contributions Interfund interest Net assets released from program 12.00.00000000000000000000000000000000	3,011 4,536 1,663 — 5 (167) (513)	9,599 (à Oct814 1 1 1 1 1 0 Oct 1 1 5 0 2 8	8468BND025FyH]E31q1B	T04EFia361498;FFTE Q T	N84hagı)∃ğscih&
Total revenues, gains, and other suppor					

UNIVERSITY OF SOUTH ALABAMA HEALTH SERVICES FOUNDATION

(Discretely Presented Component Unit)

Statements of Operations and Changes in Unrestricted Net Assets (Deficit)

Years ended September 30, 2009 and 2008

(In thousands)

	2009	2008
Unrestricted revenues, gains and other support:		
Net patient service revenue	\$ 68,257	67,484
Other revenue	 8,046	7,857
Total unrestricted revenues, gains, and other support	 76,303	75,341
Expenses:		
Salaries and benefits	47,936	46,212
General and administrative	12,746	17,748
Provision for uncollectible accounts	13,582	13,459
Depreciation and amortization	976	993
Interest	 7	65
Total expenses	 75,247	78,477
Operating income (loss)	1,056	(3,136)
Nonoperating gains		
Total nonoperating gains		
Revenues over (under) expenses		
Contributions restricted for debt service, received and expended within the same year Transfer of capital to University of South Alabama College of Medicine		
Change in unrestricted net assets (deficit)		
Unrestricted net (deficit) assets at beginning of year	 	
Unrestricted net deficit at end of year		

See accompanying notes to basic financial statements.

USA RESEARCH AND TECHNOLOGY CORPORATION

(Discretely Presented Component Unit)

Statements of Revenues, Expenses, and Changes in Net Assets

Year ended September 30, 2009

(In thousands)

	2009	2008
Operating revenues:		
Rental income \$	3,475	2,878
Tenant reimbursements	39	29
Total operating revenues	3,514	2,907
Operating expenses:		
Building management and operating expenses	804	533
Depreciation and amortization	810	681
Legal and administrative fees	34	32
Insurance	48	57
Total operating expenses	1,696	1,303
Operating income	1,818	1,604
Nonoperating revenues (expenses):		
Investment income	31	83
Interest expense	(1,635)	(1,426)
Donation revenue	159	140
Other	5	3
Net nonoperating expenses	(1,440)	(1,200)
Transfer of building to University of South Alabama	(423)	
Change in net assets	(45)	404
Net assets:		
Beginning of year	1,492	1,088
End of year \$	1,447	1,492

See accompanying notes to basic financial statements.

UNIVERSITY OF SOUTH ALABAMA (A Component Unit of the State of Alabama)

Statements of Cash Flows

Years ended September 30, 2009 and 2008

(In thousands)

_	2009	2008
Cash flows from operating activities: Receipts related to tuition and fees Receipts from and on behalf of patients and third-party payers Receipts from grants and contracts Receipts related to auxiliary enterprises Payments to suppliers and vendors Payments to employees and related benefits Payments for scholarships and fellowships Other operating receipts	63,151 201,850 74,695 16,832 (142,998) (378,752) (5,615) 34,084	57,061 206,743 79,517 16,823 (141,907) (366,379) (5,451) 31,856
Net cash used in operating activities	(136,753)	(121,737)
Cash flows from noncapital financing activities: State appropriations Endowment gifts Agency funds received Agency funds disbursed Stafford and PLUS loans received Stafford and PLUS loans disbursed New loans issued to students Student loan repayments Other nonoperating revenues Other nonoperating expenses	108,451 5,099 515 (687) 83,809 (83,768) (26) 300 23,852 (2,133)	139,737 9,361 625 (280) 76,739 (76,857) (113) 299 26,476 (5,173)
Net cash provided by noncapital financing activities	135,412	170,814
Cash flows from capital and related financing activities: Capital contributions and grants Purchases of capital assets Proceeds from sale of capital assets Proceeds from issuance of capital debt Principal payments on capital debt Interest payments on capital debt	5,062 (72,108) 105 — (4,877) (12,131)	19,268 (89,417) 68 120,085 (5,281) (7,860)
Net cash (used in) provided by capital and related financing activities	(83,949)	36,863
Cash flows from investing activities: Interest and dividends on investments Purchases of investments Proceeds from sales of investments	6,455 (86,749) 170,689	11,590 (392,507) 368,100
Net cash provided by (used in) investing activities	90,395	(12,817)
Net increase in cash and cash equivalents	5,105	73,123
Cash and cash equivalents (unrestricted and restricted): Beginning of year	130,807	57,684
End of year \$	135,912	130,807

(Continued) 23

UNIVERSITY OF SOUTH ALABAMA (A Component Unit of the State of Alabama)

Statements of Cash Flows

Years ended September 30, 2009 and 2008

(In thousands)

	 2009	2008
Reconciliation of operating loss to net cash used in operating activities:		
Operating loss	\$ (152,937)	(152,765)
Adjustments to reconcile operating loss to net cash used in		
operating activities:		
Depreciation and amortization expense	25,183	20,168
Changes in assets and liabilities, net:		
Student receivables	(1,186)	(598)
Net patient accounts receivable	(4,911)	3,628
Grants and contracts receivables	(3,542)	1,742
Other receivables	1,512	8,345
Prepaid expenses, inventories, and other	(2,351)	1,035
Accounts payable and accrued liabilities	(1,703)	(8,445)
Deferred revenue	 3,182	5,153
Net cash used in operating activities	\$ (136,753)	(121,737)
Noncash investing, noncapital financing, and capital and related		
financing transactions:		
Increase (decrease) in fair value of investments recognized as a		
component of investment income	\$ 4,716	(13,771)
Additional maturity on capital appreciation bonds payable recorded		
as interest expense	1,998	1,813
Payments on behalf of the University by the Alabama Public		
School and College Authority reducing purchases of capital		
assets	9,786	
Gifts of capital and other assets	613	60
Pledges of operating and capital gifts	559	412
Capitalization of construction period interest	2,483	1,537
Increase (decrease) in accounts payable related to capital assets	179	(2,226)

See accompanying notes to basic financial statements.

(A Component Unit of the State of Alabama)

Notes to Basic Financial Statements September 30, 2009 and 2008

(1) Summary of Significant Accounting Policies

(a) Reporting Entity

The accompanying basic financial statements present the financial position and activities of the University of South Alabama (the University), which is a component unit of the State of Alabama. The financial statements of the University are intended to present the financial position, changes in financial position and, where applicable, cash flows of only that portion of the basic financial statements and the aggregate discretely presented component units of the State of Alabama that is attributable to the transactions of the University.

The financial reporting entity, as defined by Governmental Accounting Standards Board (GASB) Statement No. 14, *The Financial Reporting Entity* and amended by GASB Statement No. 39, *Determining Whether Certain Organizations Are Component Units*, consists of the primary government and all of its component units. Component units are legally separate organizations for which the primary government is financially accountable and other organizations for which the nature and significance of their relationship with the primary government are such that exclusion would cause the financial statements to be misleading or incomplete. Accordingly, the basic financial statements include the accounts of the University, as the primary government, and the accounts of the following entities as component units.

The University has adopted GASB Statement No. 39 which provides criteria for determining whether certain organizations should be reported as component units based on the nature and significance of their relationship with the primary government. The statement also clarifies reporting requirements for those organizations. Based on these criteria as of September 30, 2009 and 2008, the University reports the University of South Alabama Foundation (USA Foundation), the University of South Alabama Health Services Foundation (USAHSF), and the USA Research and Technology Corporation (the Corporation) as discretely presented component units.

The University is also affiliated with the South Alabama Medical Science Foundation (SAMSF). This entity is not considered a component unit of the University under the provisions of GASB Statement Nos. 14 and 39 because the University does not consider SAMSF significant enough to warrant inclusion in the University's reporting entity (see note 14 for further discussion of this entity).

(b) Professional Liability and General Liability Trust Funds

GASB Statement No. 14 requires the University, as the primary government, to include in its financial statements, as a component unit, organizations that, even the th.lds

UNIVERSITY OF SOUTH ALABAMA (A Component Unit of the S

UNIVERSITY OF SOUTH ALABAMA (A Component Unit of the State of Alabama)

Notes to Basic Financial Statements September 30, 2009 and 2008

(A Component Unit of the State of Alabama)

Notes to Basic Financial Statements September 30, 2009 and 2008

(o) Scholarship Allowances and Student Financial Aid

Student tuition and fees, and certain other revenues from students, are reported net of scholarship discounts and allowances in the statements of revenues, expenses, and changes in net assets. Scholarship discounts and allowances are the difference between the stated charge for goods and

(A Component Unit of the State of Alabama)

Notes to Basic Financial Statements September 30, 2009 and 2008

promises that are expected to be collected in future years are recorded at the present value of the estimated future cash flows.

(s) Grants and Contracts

The University has been awarded grants and contracts for which funds have not been received or expenditures made for the purpose specified in the award. These awards have not been reflected in the basic financial statements, but represent commitments of sponsors to provide funds for specific research or training projects. For grants that have allowable cost provisions, the revenue will be recognized as the related expenditures are made. For grants with work completion requirements, the revenue is recognized as the work is completed. For grants without either of the above requirements, the revenue is recognized as it is received.

(t) Net Patient Service Revenue

Net patient service revenue is reported at estimated net realizable amounts due from patients, third-party payers and others for healthcare services rendered, including estimated retroactive revenue adjustments due to future audits, reviews, and investigations. Retroactive adjustments are considered in the recognition of

(A Component Unit of the State of Alabama)

Notes to Basic Financial Statements September 30, 2009 and 2008

Pursuant to the Security for Alabama Funds Enhancement Act, funds on deposit may be placed in an

(3) Cash

institution designated as a qualified public depository (QPD) by the State of Alabama. QPD institutions pledge securities to a statewide collateral pool administered by the State Treasurer's office. Such financial institutions contribute to this collateral pool in amounts proportionate to the total amount of public fund deposits at their respective institutions. The securities are held at the Federal Reserve Bank and are designated for the State of Alabama. Additional collateral was not required for University funds on deposit with QPD institutions. At September 30, 2009, the net public deposits subject to collateral requirements for all institutions participating in the pool totaled approximately \$6,589,000,000. The University had cash and

cash equivalred ip25(A)21s]TJ 0.002s. tt-J -0.01p25(A1(t)-3(i)-t)]TJ 0.rsac Septemac --3mbes30, 2009, the 20(quT

UNIVERSITY OF SOUTH ALABAMA (A Component Unit of the State of Alabam

		_	
		- <u>-</u>	

(A Component Unit of the State of Alabama)

Notes to Basic Financial Statements September 30, 2009 and 2008

The University's exposure to credit risk and concentration of credit risk at September 30, 2008 is as follows:

			Cre rati	dit ng i	Percentage of total nvestments
Federal Home Loan Mortga	ge Corporation	l			

UNIVERSITY OF SOUTH ALABAMA .26(/(o63	()T1Um)d	[-8tQe)-2(nt)-	(U5 0

(A Component Unit of the State of Alabama)

Notes to Basic Financial Statements September 30, 2009 and 2008

n	Π.	
1	erm	.5

A summary of the transactions is as follows:

ssue	Date of issue	Option expiration date	Effective date of swap	Termdate

(A Component Unit of the State of Alabama)

Notes to Basic Financial Statements September 30, 2009 and 2008

amortized and that amortization is included as investment income in the statement of revenues, expenses, and changes in net assets.

The intrinsic value of the payment to the University is considered a borrowing, and as such is included in long-term debt on the University's 2009 statement of net assets. Interest is being accreted on, and added to, the borrowing through the expiration date of the option. For the years ended September 30, 2009 and 2008, \$375,000 and \$269,000, respectively, was accreted and is included in interest expense in the statements of revenues, expenses, and changes in net assets.


Fair Value

At September 30, 2009 and 2008, the derivative transactions had a fair value of \$(17,986,000) and \$(12,290,000), respectively.

Risks Associated with this Transaction

Certain risks are inherent to derivative transactions.

Interest rate risk. Interest rate risk, as a result of rising short-term interest rates causing higher interest rate payments, is effectively hedged by the University's fixed rate bonds. If the counterparty exercises its different tidder by fingles waps are expected -14(s j 0.002-2(d)11(fym)B2i)-3(n)1-11(e)-1y



(A Component Unit of the State of Alabama)

Notes to Basic Financial Statements

September 30, 2009 and 2008

A summary of the University's capital asset activity for the year ended September 30, 2008 follows (in thousands):

	1	Beginning	A 3 304	TD 6	D 1 4	Ending
		balance	Additions	Transfers	Reductions	balance
Capital assets not being depreciated:						
Land	\$	29,271	55	_	(39)	29,287
Construction-in-progress		64,828	65,291	(11,868)		118,251
		94,099	65,346	(11,868)	(39)	147,538
Capital assets being depreciated:						
Land improvements		21,888	_	(28)	_	21,860
Buildings, fixed equipment,						
and infrastructure		298,751	1,432	10,918	_	311,101
Other equipment		99,147	18,116	978	(2,095)	116,146
Library materials	_	40,519	2,651			43,170
		460,305	22,199	11,868	(2,095)	492,277
Less accumulated depreciation for:						
Land improvements		(10,747)	(1,075)	_	_	(11,822)
Buildings, fixed equipment,						
and infrastructure		(159,404)	(8,118)	_	_	(167,522)
Other equipment		(68,165)	(8,705)	_	1,943	(74,927)
Library materials	_	(29,198)	(2,517)			(31,715)
		(267,514)	(20,415)		1,943	(285,986)
Capital assets being						
depreciated, net	_	192,791	1,784	11,868	(152)	206,291
Capital assets, net	\$	286,890	67,130		(191)	353,829

At September 30, 2008, the University had commitments of approximately \$68,372,000 related to various construction projects.

41 (Continued)

(A Component Unit of the State of Alabama)

Notes to Basic Financial Statements September 30, 2009 and 2008

(7) Noncurrent Liabilities

A summary of the University's noncurrent liability activity for the years ended September 30, 2009 and 2008 follows (in thousands):

		20	09		
Beginning balance	Additions	Reductions	Ending balance	Less amounts due within	Noncurrent



(A Component Unit of the State of Alabama)

Notes to Basic Financial Statements September 30, 2009 and 2008

UNIVERSITY OF SOUTH ALABAMA (A Component Unit of the State of Alabama)

Notes to Basic Financial Statements September 30, 2009 and 2008

(A Component Unit of the State of Alabama)

Notes to Basic Financial Statements September 30, 2009 and 2008

Blue Cross – Inpatient services rendered to Blue Cross subscribers are paid at a prospectively determined per diem rate. Outpatient services are reimbursed under a cost reimbursement methodology. For outpatient services, the Hospitals are reimbursed at a tentative rate with final settlement determined after submission of annual cost reports by the Hospitals and audits thereof by Blue Cross. The Hospitals' Blue Cross cost reports have been audited and settled for all fiscal years through 2008. Revenue from the Blue Cross program accounted for approximately 23% and 20% of the Hospitals' net patient service revenue for the years ended September 30, 2009 and 2008, respectively.

Medicaid – Inpatient services rendered to Medicaid program beneficiaries are reimbursed at all-inclusive prospectively determined per diem rates. Outpatient services are reimbursed based on an established fee schedule.

The Hospitals qualify as Medicaid essential providers and, therefore, also receive supplemental payments based on formulas established by the Alabama Medicaid Agency. There can be no assurance that the Hospitals will continue to qualify for future participation in this program or that the program will not

(A Component Unit of the State of Alabama)

Notes to Basic Financial Statements

September 30, 2009 and 2008

The equipment component of the lease is considered a capital lease (sales-type lease) and as such the current portion of the receivable has been recorded as a capital lease receivable in other current assets and the noncurrent portion has been recorded in other noncurrent assets in the accompanying basic financial statements of the University. The capital equipment lease is being amortized through fiscal 2011 at a fixed rate of 3.75%. Future receipts from this capital lease are expected as follows:

Year ending September 30:		
2010	\$ 	
2011		
		•
		:

(A Component Unit of the State of Alabama)

Notes to Basic Financial Statements September 30, 2009 and 2008

All employees covered by this retirement plan must contribute 5% of their eligible earnings to TRS. An actuary employed by the TRS Board of Control establishes the employer-matching amount annually. During 2009, 2008 and 2007, the University made total contributions of \$32,465,000, \$30,252,000, and \$22,023,000 (100% of the required contributions), respectively, to TRS on behalf of participants, which represents 12.07%, 11.06%, and 9.36%, respectively, of each participant's gross earnings. The University's payroll for all employees was approximately \$295,647,000 and \$288,477,000 in 2009 and 2008, respectively. Total payroll for University employees participating in the Teachers' Retirement System of Alabama was approximately \$268,969,000 and \$257,466,000 in 2009 and 2008, respectively.

The defined contribution pension plan covers certain academic and administrative employees, and participation by eligible employees is optional. Under this plan, administered by Teachers Insurance and Annuity Association – College Retirement Equities Fund (TIAA-CREF), contributions by eligible employees are matched equally by the University up to a maximum of 3% of current annual pay. The University and the employees each contributed \$982,000 and \$951,000 in 2009 and 2008, respectively, representing 519 and 457 employees participating in this Plan.

(b) Compensated Absences

Regular University employees accumulate vacation and sick leave, subject to maximum limitations, at varying rates depending upon their employee classification and length of service. Upon termination of employment, employees are paid all unused accrued vacation at their regular rate of pay up to a maximum of two times their annual accumulation rate. The accompanying statements of net assets include accruals for vacation pay of approximately \$16,398,000 and \$16,197,000 at September 30, 2009 and 2008, respectively. The current portion of the accrual is included in pad 2(Ph(t)-5(ni)-3(g3(of.063 Tw)-2(c(T)-9(I)186a)1)6(i)]6 0.272 T Tc 0.0Tw (t)-5(h)-2(c)-2(oue)and to the control of the accrual is included in pad 2(Ph(t)-5(ni)-3(g3(of.063 Tw)-2(c(T)-9(I)186a)1)6(i)]6 0.272 T Tc 0.0Tw (t)-5(h)-2(c)-2(oue)and to the control of the accrual is included in pad 2(Ph(t)-5(ni)-3(g3(of.063 Tw)-2(c(T)-9(I)186a)1)6(i)]6 0.272 T Tc 0.0Tw

(A Component Unit of the State of Alabama)

Notes to Basic Financial Statements September 30, 2009 and 2008

(f) USA Research and Technology Corporations Leases

The Corporation leases space in Building I to a single tenant under an operating lease. The lease has a 10-year initial term with two 5-year renewal options. Under the lease, the tenant must also pay, or reimburse to the Corporation for expenses paid by the Corporation, property taxes on the building, common area maintenance, utilities, and general liability and property damage insurance. In 2009, the lease calls for a one-time increase in monthly rent of 4%. Beginning on November 1, 2008, after providing a one-year advance notice, the tenant has the annual noncumulative option to terminate up to 10% of the square footage covered under the lease. Such advance notice was not received by November 1, 2008 or 2009.

Space in Buildings II and III is leased under operating leases to the University and various other tenants. Space under lease to the University was 48,556 and 51,662 square feet at September 30, 2009 and 2008, respectively. Under these leases, the Corporation must pay all operating expenses of the buildings, including utilities, janitorial, maintenance, property taxes, and insurance. Tenants will reimburse the Corporation for such expenses only as the total expenses for a year increase over the total expenses for the base year of the lease (the Corporation's fiscal year beginning after the date the lease is signed). The leases have terms varying from one to ten years.

The Corporation had four and three ground leases in place at September 30, 2009 and 2008, respectively. One lease is for a 40-year initial term with 20-year, and 15-year renewal options. The second lease is for a 30-year initial term with four 5-year renewal options. The first and second leases were in effect for the whole of each of the years ended September 30, 2009 and 2008. The third lease was entered into on March 14, 2008 and has a 38.5-year initial term with 20-year and 15-year renewal options. The fourth lease was entered into on June 26, 2009 and has a 29-year initial term with two 10-year renewal options.

Minimum future rentals by fiscal year are as follows:

2010	\$ 3,416,569
2011	3,211,788
2012	2,771,511
2013	2,197,768
2014	951,695
2015 - 2046	 7,689,999
Total	\$ 20,239,330

56 (Continued)

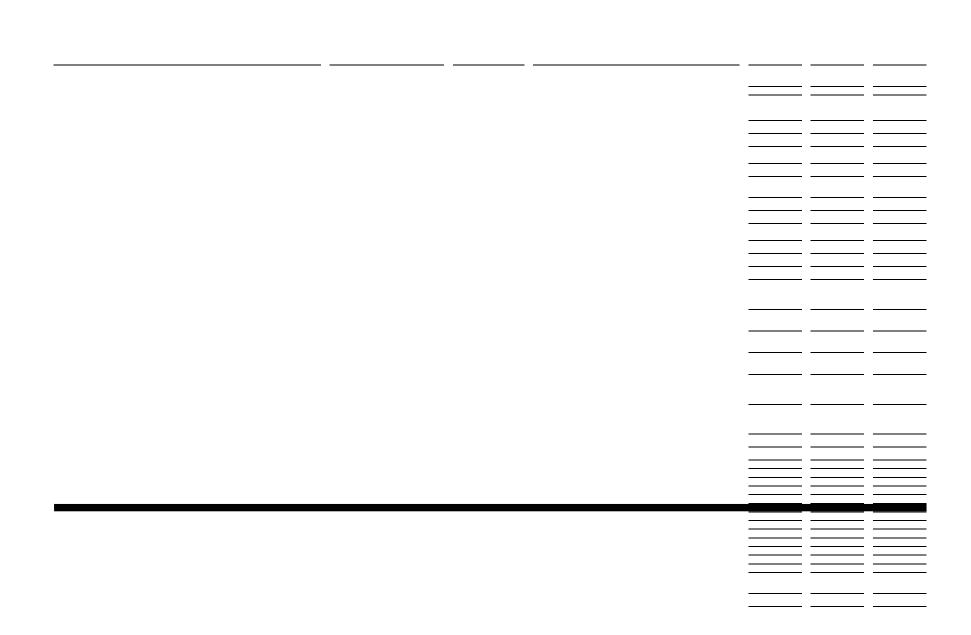
UNIVERSITY OF SOUTH ALABAMA (A Component Unit of the State of Alabama)

Schedule of Expenditures of Federal Awards

Year ended September 30, 2009

Federal sponsor / Program title	CFDA	Pass-through award number	Pass-through entity	Direct expenditures	Pass-through expenditures	Total expenditures
Student Financial Aid Cluster*:						
U.S. Department of Education: Federal Pell Grant Program	84.063			\$ 12,399,617		12.399.617
Federal Supplemental Educational Opportunity Grant Program	84.007			496,987		496,987
Federal Family Educational Loan Program	84.032			76,321,276		76,321,276
Federal Work Study Program	84.033 84.375			270,172 109,838		270,172
Academic Competitiveness Grant National Science and Mathematics Access to Retain	84.373			109,838		109,838
Talent Grant	84.376			229,706		229,706
Teacher Education Assistance for College and Higher Education	84.379			2,000		2,000
Total Student Financial Aid Cluster				89,829,596		89,829,596
Research and Development Cluster*:						
U.S. Department of Commerce: Sea Grant Support	11.417	USM-GRO2639/	University of Southern Mississippi	_	7,238	7,238
Undersea Research	11.430	08-04-068	University of Mississippi		9,365	9,365
Marine Fisheries Initiative	11.433			94,579		94,579
Unallied Management Projects	11.454	80182	Alabama Department of Conservation and Natural Resources	_	239,061	239,061
	11.454	2254KP-A-ADCNR	Dauphin Island Sea Lab (MESC)		82,435	82,435
Total CFDA					321,496	321,496
Habitat Conservation	11.463			804,795		804,795
Applied Meteorological Research Congressionally Identified Award and Projects	11.468 11.469	TASK ORDER D-1	Dauphin Island Sea Lab (MESC)	461,835	22,646	461,835 22,646
Total U.S. Department of Commerce	11.40)	TABLE ORDER D	Butphin Island Sea Edo (MESC)	1,361,209	360,745	1,721,954
U.S. Department of Defense:				1,501,207	300,743	1,721,934
Military Medical Research and Development	12.420			142,806	_	142,806
Research and Technology Development	12.HUD001-09-1-TS01, N09-001			10,983		10,983
Total U.S. Department of Defense				153,789		153,789
U.S. Department of Housing and Urban Development: Community Development Block Grants	14.228	CDBG/HUD	Washington County Commission		9,490	9,490
•	14.226	CDBG/HUD	washington County Commission		9,490	9,490
U.S. Department of Interior: Cooperative Endangered Species Conservation Fund	15.615	80240	Alabama Division of Wildlife and Fisheries	_	18,674	18,674
National Cooperative Geologic Mapping Program	15.810			3,754		3,754
Historic Preservation Fund Grants-In-Aid	15.904	AL-06-003	Alabama Historical Commission		(476)	(476)
Total U.S. Department of Interior				3,754	18,198	21,952
U.S. Department of Justice:						
Developing, Testing and Demonstrating Promising New Programs	16.541			295,057		295,057
U.S. Department of Transportation:	10.541			275,057		275,057
Highway Planning and Construction	20.205			262,704	_	262,704
Pipeline Safety Program Base Grants	20.700	8/10/2007	Prince William Sound Science Center		11,050	11,050
University Transportation Centers Program	20.701			143,187		143,187
Total U.S. Department of Transportation				405,891	11,050	416,941
National Aeronautics and Space Administration:				220 5		220 555
Technology Transfer	43.002 43.002	SUB2005-152-A5	University of Alabama in Huntsville	338,557	18,624	338,557 18,624
Total CFDA	45.002	50B2005 152-A5	Chiveson, or Anadama in Humovine	338,557	18,624	357,181
Total CFDA				330,337	10,024	337,101

(Continued)



UNIVERSITY OF SOUTH ALABAMA (A Component Unit of the State of Alabama)

Schedule of Expenditures of Federal Awards

Year ended September 30, 2009

Federal sponsor / Program title	CFDA	Pass-through award number	Pass-through entity	Direct expenditures	Pass-through expenditures	Total expenditures
Arthritis Musculoskeletal and Skin Diseases Research Diabetes, Digestive, and Kidney Diseases Extramural Research	93.846			\$17,824		17,824
Extramural Research Programs in Neurosciences and	93.847			198,693		198,693
Neurological Disorders	93.853 93.853	70190	Columbia University	10,349	_	10,349
						-



(A Component Unit of the State of Alabama)

Notes to Schedule of Expenditures of Federal Awards September 30, 2009

(1) Basis of Presentation

The accompanying schedule of expenditures of federal awards includes the federal grant activity of the University of South Alabama (the University) and is presented on the accrual basis of accounting. The information in this schedule is presented in accordance with the requirements of OMB Circular A-133, *Audits of States, Local Governments, and Non-Profit Organizations.* Therefore, some amounts presented in this schedule may differ from amounts presented in, or used in the preparation of, the basic financial statements.

statements.	inay	GIIICI	110111	unio unio	presen	1100 111	, 01	asca	111 1110	ргори	uuion	01,		ousie	111141	1010
													_			

(A Component Unit of the State of Alabama)

Notes to Schedule of Expenditures of Federal Awards September 30, 2009

(3) Federal Family Education Loan Programs

During fiscal year ended September 30, 2009, the University advanced to students the following amount of new loans under the Federal Family Education Loan Program:

	CFDA#		Amount expended
Subsidized Stafford loans	84.032	- \$ -	27,653,280
Unsubsidized Stafford loans	84.032		45,490,314
Parents' Loans for Undergraduate Students	84.032	_	3,177,682
Total		\$	76,321,276

(A Component Unit of the State of Alabama)

Schedule of Findings and Questioned Costs

Year ended September 30, 2009

I – Summary of Auditor's Results

Financial Statements	
Type of auditors' report issued:	Unqualified
Internal control over financial reporting:	
Material weakness(es) identified?	yesxno
Significant deficiency(ies) identified that are: not considered to be material weaknesses?	yesxnone reported
Noncompliance material to financial statements noted?	yesxno
Federal Awards	
Internal control over major programs:	
Material weakness(es) identified?	yesxno
Significant deficiency(ies) identified that are: not considered to be material weaknesses?	yesxnone reported
Type of auditors' report issued on compliance for major programs:	Unqualified
Any audit findings disclosed that are required to be reported in accordance with section 510(a) of Circular A-133?	yesxno
Identification of major programs:	
CFDA Numbers	Name of Federal Program/Cluster
84.063, 84.007, 84.032, 84.033, 84.375, 84.376, 84.379	Student Financial Aid Cluster
Various	Research and Development Cluster
93.247	U.S. Department of Health and Human Services / Advanced Education Nursing Grant Programs
93.887	U.S. Department of Health and Human Services / Health Care and Other Facilities
11.617	U.S. Department of Commerce / Congressionally-Identified Projects
Dollar threshold used to distinguish between type A and type B programs:	\$ 1,269,321
Auditee qualified as low-risk auditee?	x yes no

(A Component Unit of the State of Alabama)
Schedule of Findings and Questioned Costs

Year ended September 30, 2009

Section II – Findings Related to Financial Statements Reported in Accordance with *Government Auditing Standards*

There were no findings related to the financial statements reported in accordance with *Government Auditing Standards* for the year ended September 30, 2009.